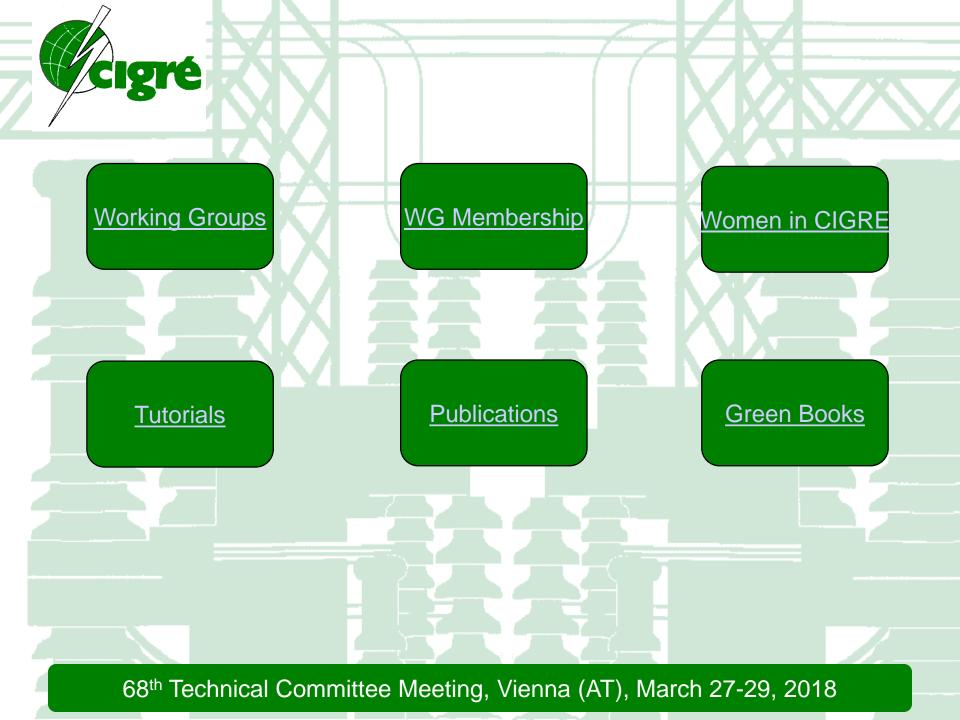


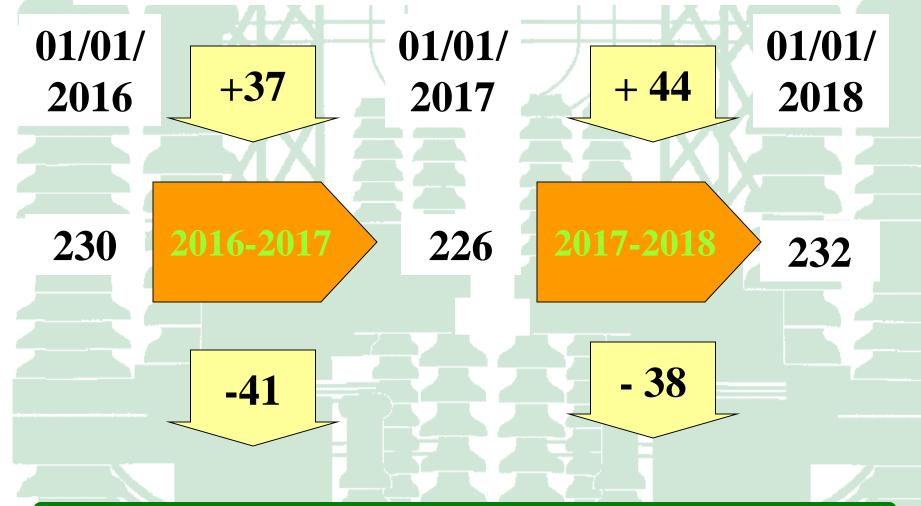
CIGRE Statistics

On January 1, 2018 Prepared by Yves Maugain



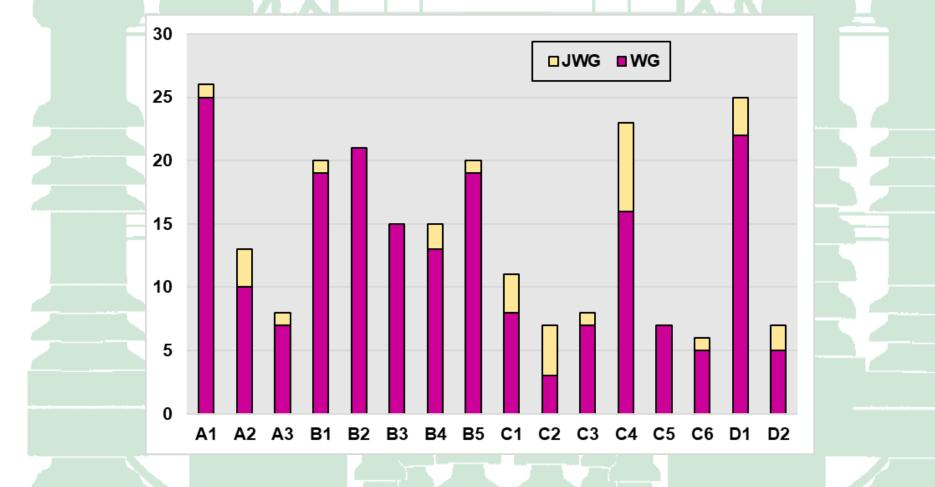
cigré

Evolution of the number of SC Working Bodies



Cigre Distribution of WGs on Study Committees

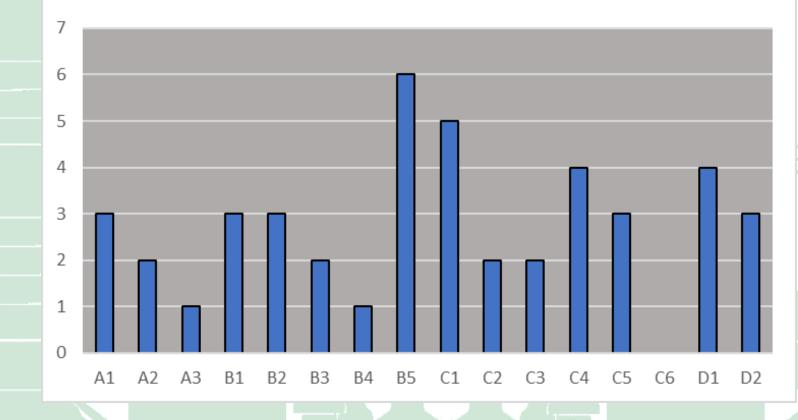
SCs	WG	JWG	Total	JWG : 13% last year 14%
All	202	30	232	



Working Groups approved since January 2017

gré

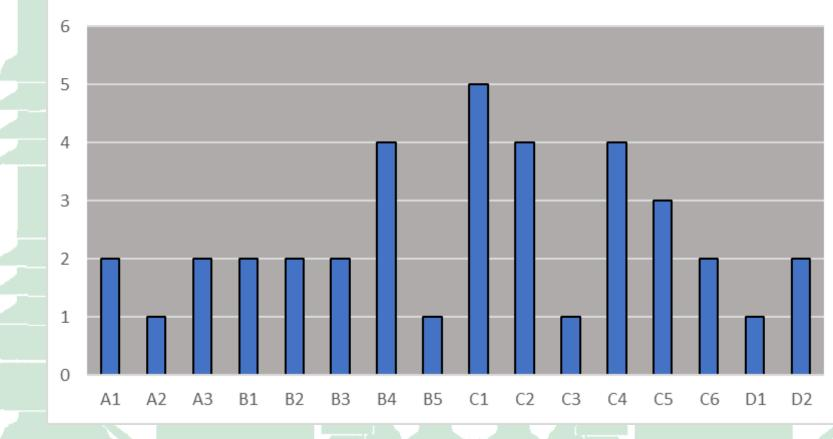
Number of WB approved by TC Chairman since 01/01/2017



Working Groups disbanded since January 2017

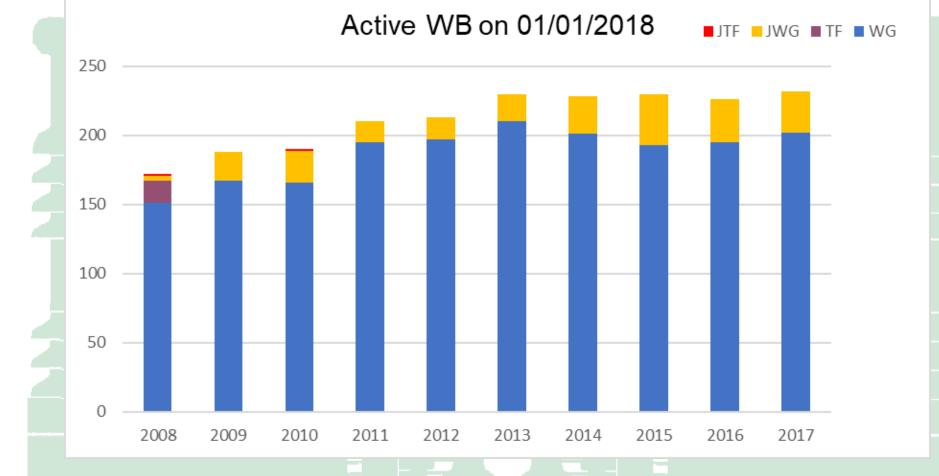
gre

Number of WG disbanded since 01/01/2017

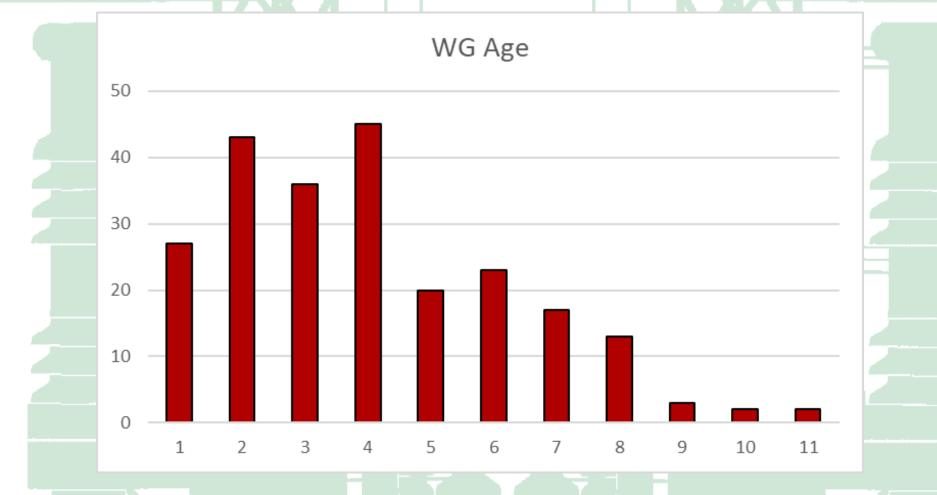


Working Groups since 2008

Igré

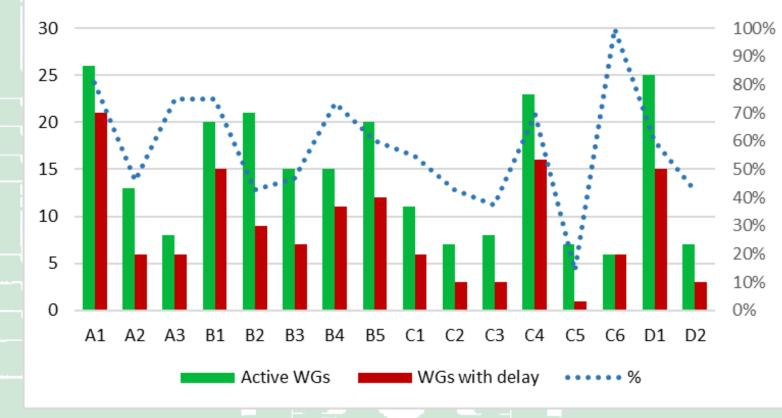


gre Age of Working Groups

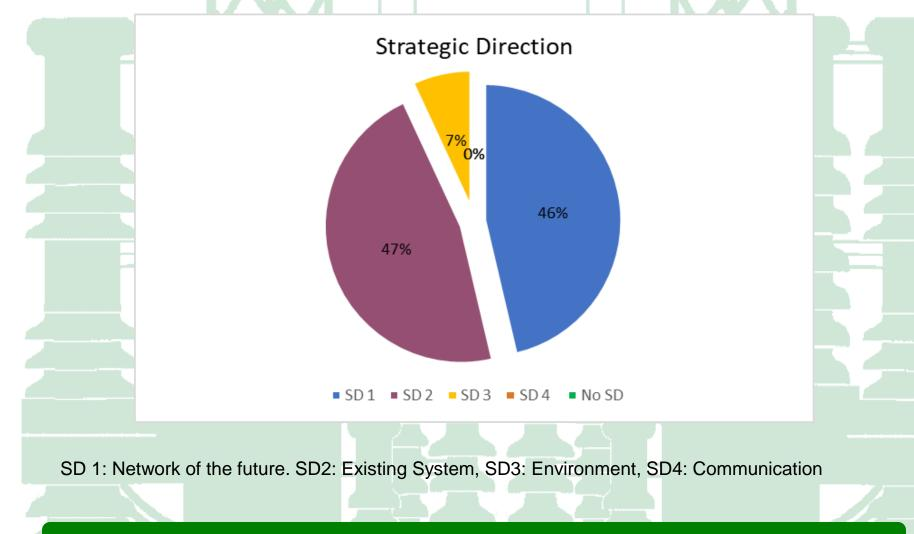


Age of Working Groups

WGs beyond expected duration



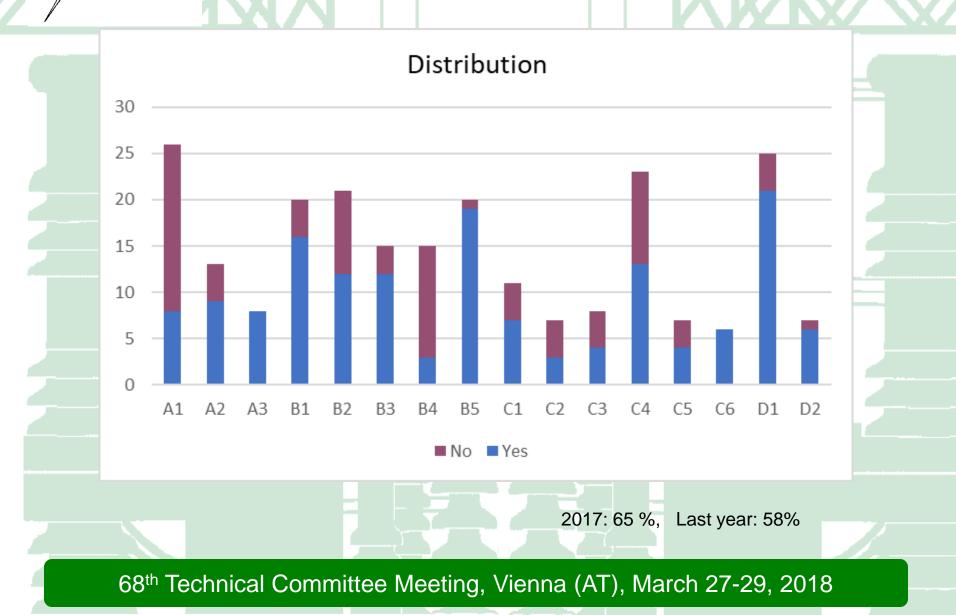
Strategic Directions



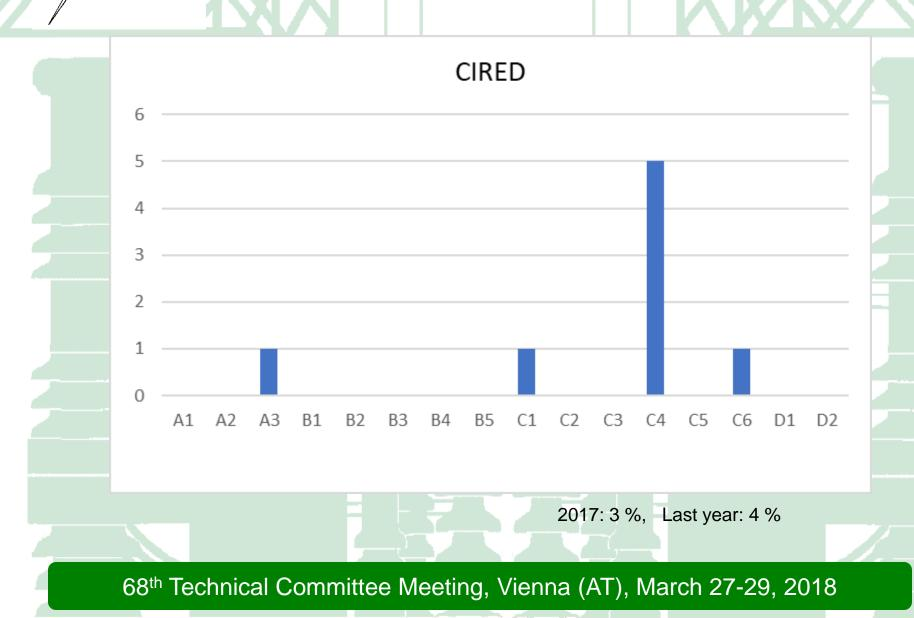
gré

Distribution Issues

gré



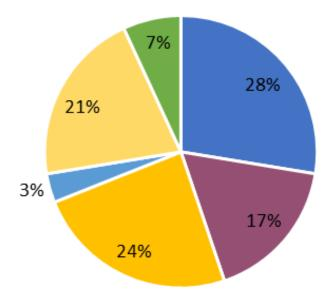
JWGs with CIRED



gré

Potential Benefit

cigré



■ PB1 ■ PB2 ■ PB3 ■ PB4 ■ PB5 ■ PB6

Ú



WG Membership

On January 1, 2018

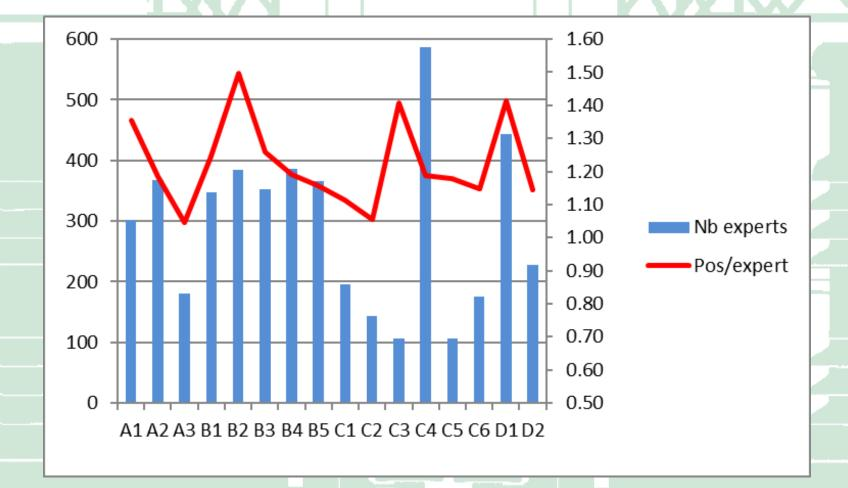
cigre Synthesis of the 2017 review

			Nb Experts				
SC	Nb WG	Nb countries	Nb Positions	Nb experts	of which Nb Ladies	Pos/expert	Ladies/ experts
A1	28	40	408	301	4	1.36	1%
A2	15	44	435	367	37	1.19	10%
A3	9	29	189	181	12	1.04	7%
B1	30	34	432	347	34	1.24	10%
B2	18	44	576	385	23	1.50	6%
 B 3	17	45	444	353	26	1.26	- 7%
 B4	17	32	460	386	38	1.19	10%
 B5	23	36	423	366	18	1.16	5%
C1	11	36	218	196	28	1.11	14%
C2	7	33	151	143	16	1.06	11%
 C3	8		149	106	33	1.41	31%
C4	32	54	697	587	42	1.19	7%
C5	8	32	125	106	17	1.18	16%
C6	9	34	201	175	16	1.15	9%
 D1	25	39	626	443	- 38	1.41	9%
D2	11	39	260	227	18	1.15	8%
AII SC	240	72	5470	3986	336	1.37	8%

Cigre Reminder : 2016 review

				Nb Experts				
	SC	Nb WG	Nb countries	Nb Positions	Nb experts	of which Nb Ladies	Pos/expert	Ladies/ experts
	A1	25	38	341	255	1	1.34	0%
	A2	14	40	383	327	29	1.17	9%
	A3	11	27	224	207	15	1.08	7%
	B1	27	33	403	323	- 30	1.25	9%
	B2	19	42	543	369	21	1.47	6%
	B 3	16	38	277	253	21	1.09	8%
[B4	21	33	520	442	36	1.18	8%
	B5	21	40	466	414	18	1.13	- 4%
	C1	17	38	234	207	35	1.13	17%
	C2	9	34	158	143	12	1.10	8%
	C 3	5	25	75	61	18	1.23	30%
	C 4	27	50	678	520	27	1.30	5%
	C5	8	29	- 90	90	-19	1.00	21%
	C 6	9	37	255	214	18	1.19	8%
	D1	18	36	405	305	24	1.33	8%
	D2	7	35	211	187	18	1.13	10%
[All SC	243	67	4973	3766	299	1.32	8%

Cigre Synthesis of the 2017 review



Cigré Synthesis of the 2017 review



Cigré Synthesis of the 2017 review

	All SC	WG			
	Countr 🝸	Expel 🚬	Positic 🞽	Pos/E	
1	US	337	481	1.43	
2	DE	298	396	1.33	
3	CA	230	349	1.52	,
4	UK	224	308	1.38	y
5	CN	217	264	1.22	,
-6	JP	213	291	1.37	
7	FR	203	252	1.24	
8	BR	176	242	1.38	-
9	AU	140	187	1.34	
10	ZA	137	198	1.45	
11	ES	135	158	1.17	
12	IT	128	169	1.32	
13	SE	126	160	1.27	
14	СН	112	159	1.42	
15	NL	98	119	1.21	

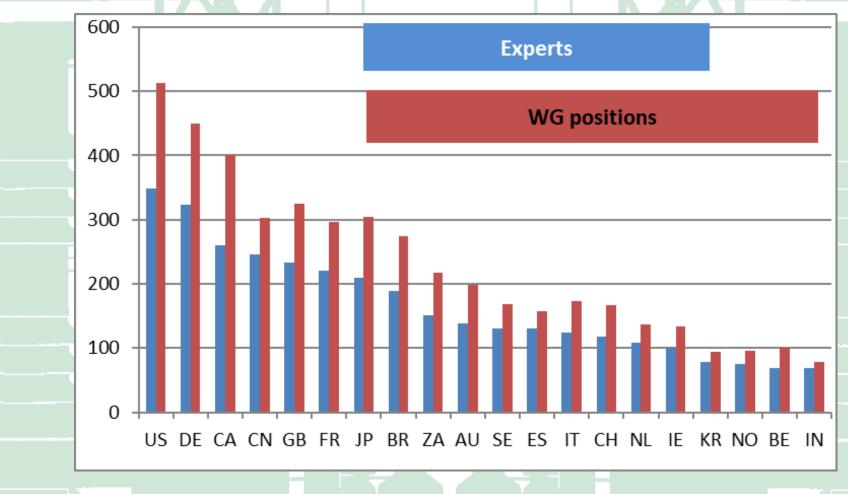
2016

	All SC	WG		
-	Countr 🝸	Expe 🝸	Positic 🔼	Pos/E
1	US	348	513	1.47
2	DE	323	450	1.39
3	CA	260	401	1.54
4	CN	246	302	1.23
5	GB	233	324	1.39
6	FR	220	296	1.35
7	JP	210	304	1.45
8	BR	189	274	1.45
9	ZA	151	217	1.44
10	AU	139	199	1.43
11	SE	130	168	1.29
12	ES	130	158	1.22
13	IT	124	173	1.40
-14	CH	118	166	1.41
15	NL	108	137	1.27

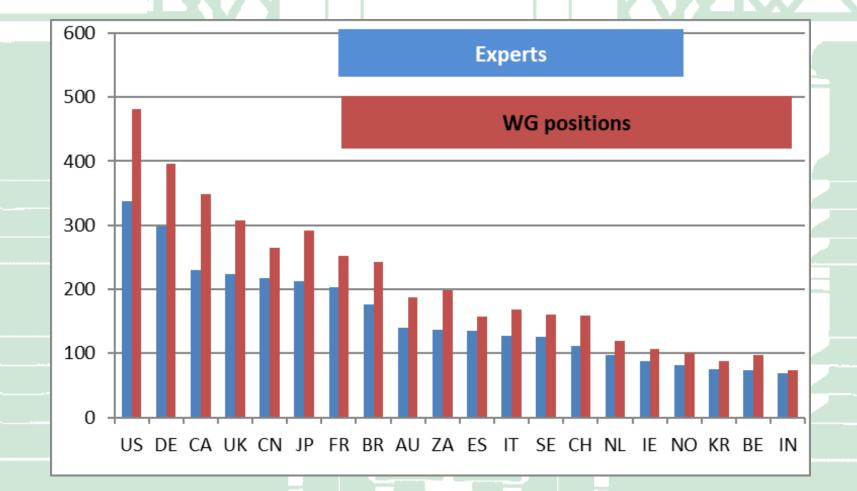
2017

Cigré Synthesis of the 2017 review

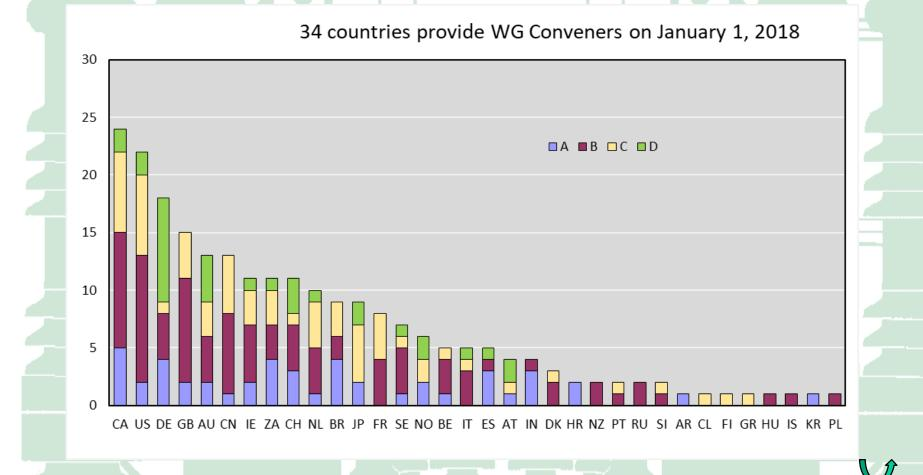
20 first countries

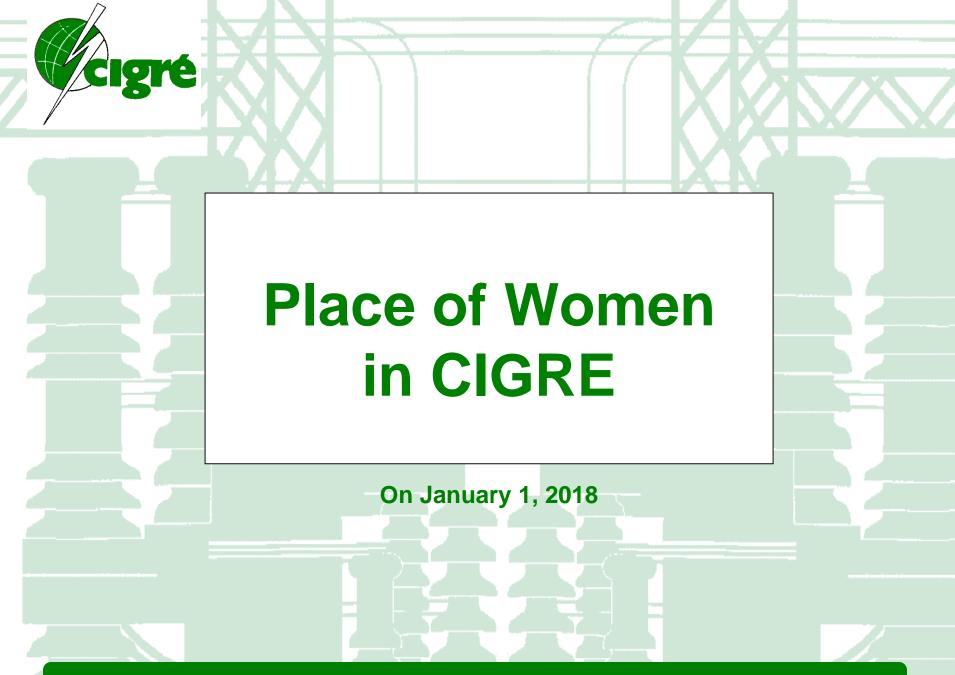


cigré Reminder : 2016 review



Working Group Conveners' origins

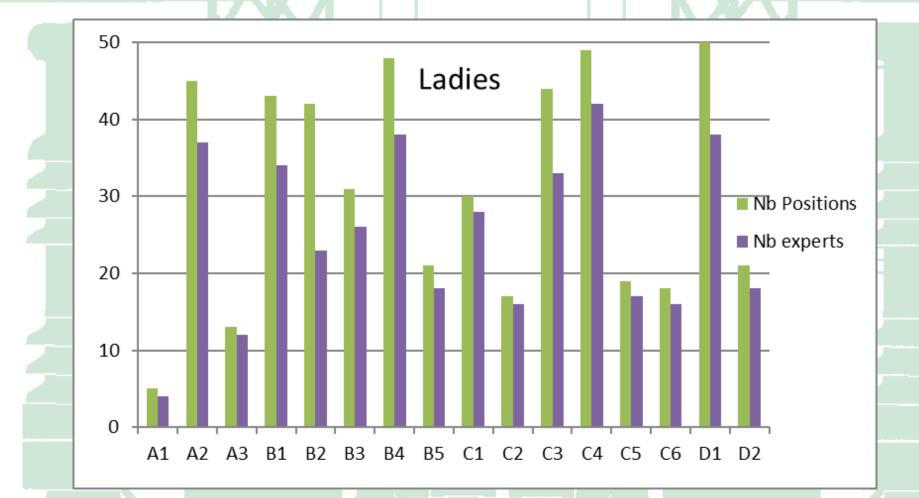




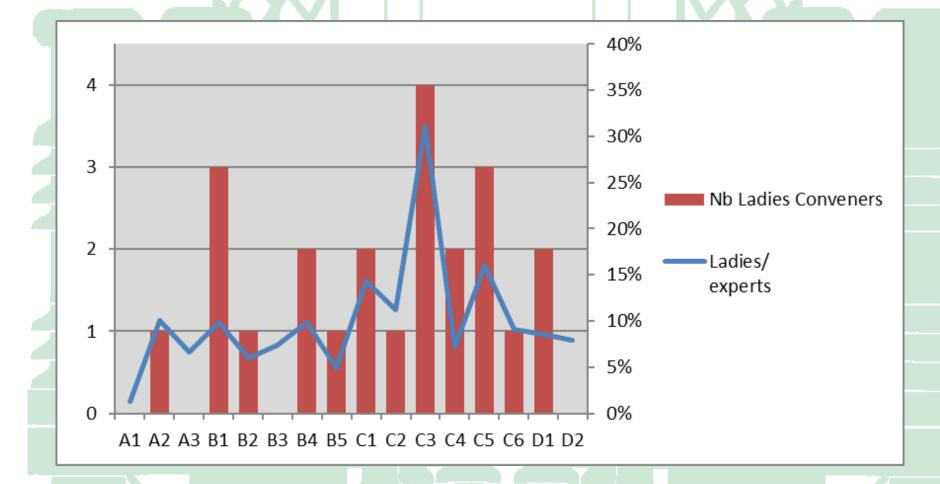
On Jan 1, 2018

ligré

- 2 SC Chairs (12.5 %)
- 3 SC Secretaries: B4, B5, C3 (19 %)
- 23 WG Conveners (10 %) last year 19
- 336 Experts (8 %) last year 299
- 470 Positions (8 %) last year 394
- On Sept 1, 2018: 3 SC Chairs, 3 SC Secretaries

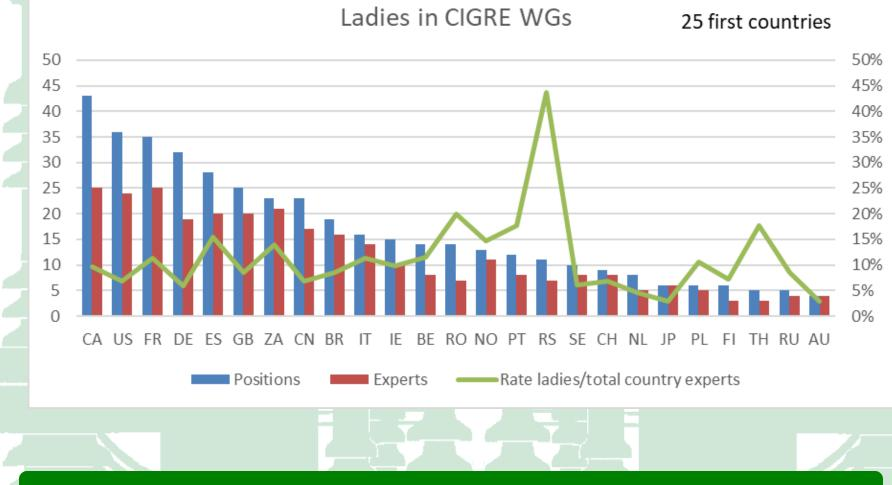


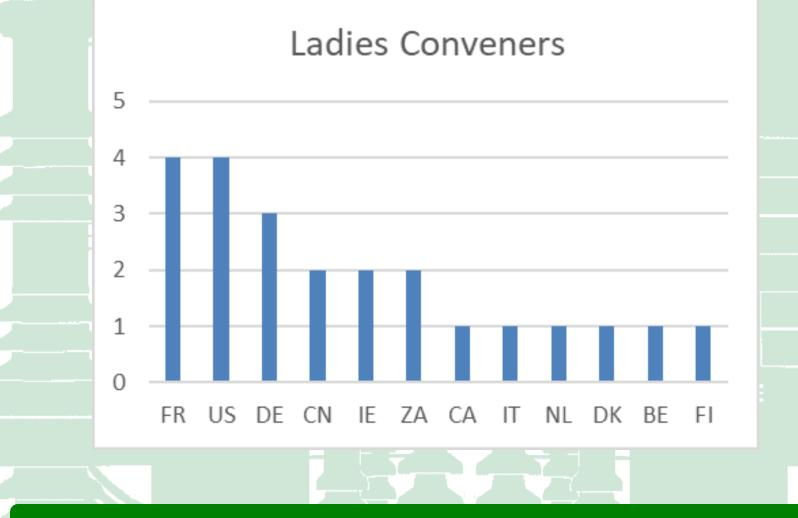
cigré



Igré

gre





gré

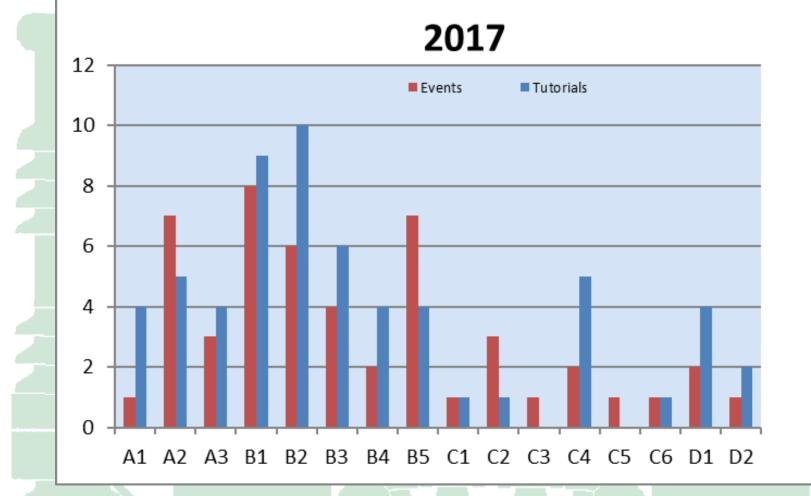
68th Technical Committee Meeting, Vienna (AT), March 27-29, 2018

Ŵ



Participation in events Tutorials delivered

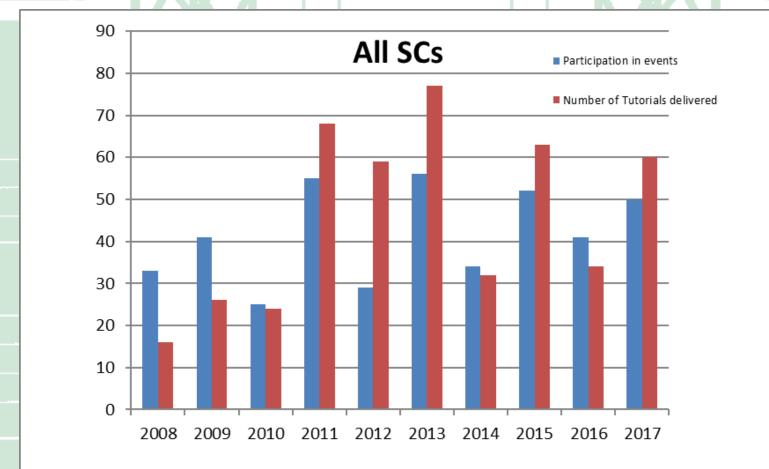
Participation in events



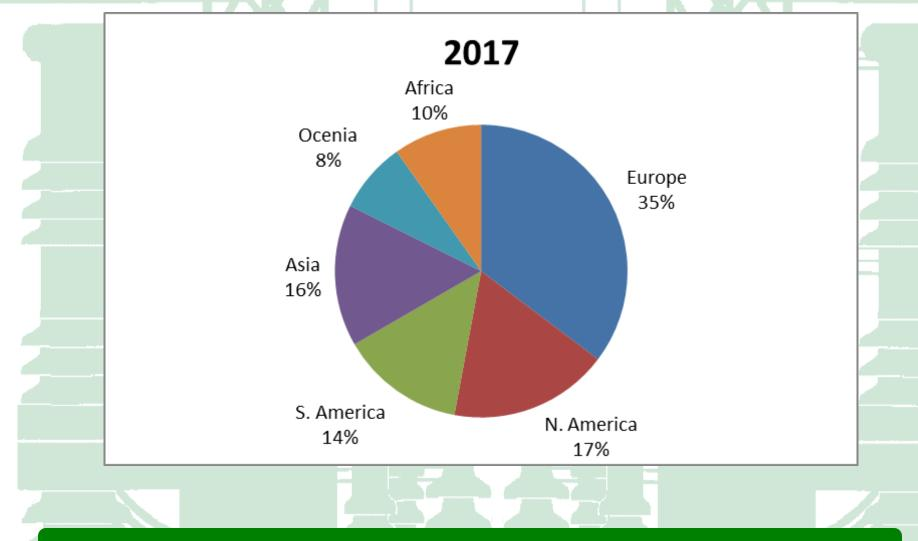
Igré

Participation in events

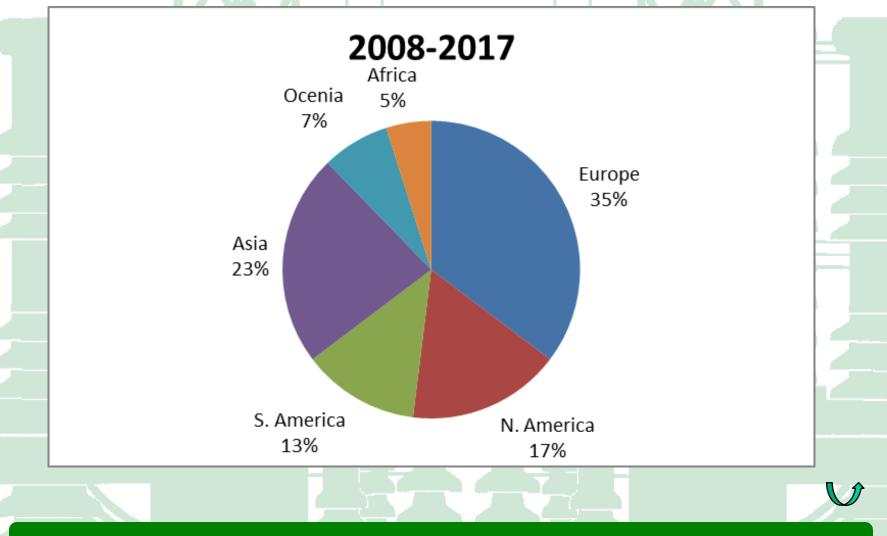
Igré



Exerce Events geographical distribution



Events geographical distribution

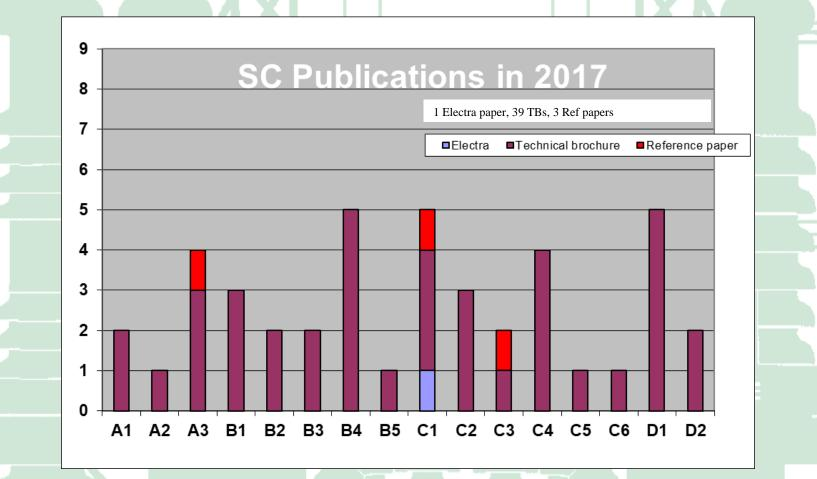




Statistics on 2017 WG Publications

Igré Working Group publications in 2017

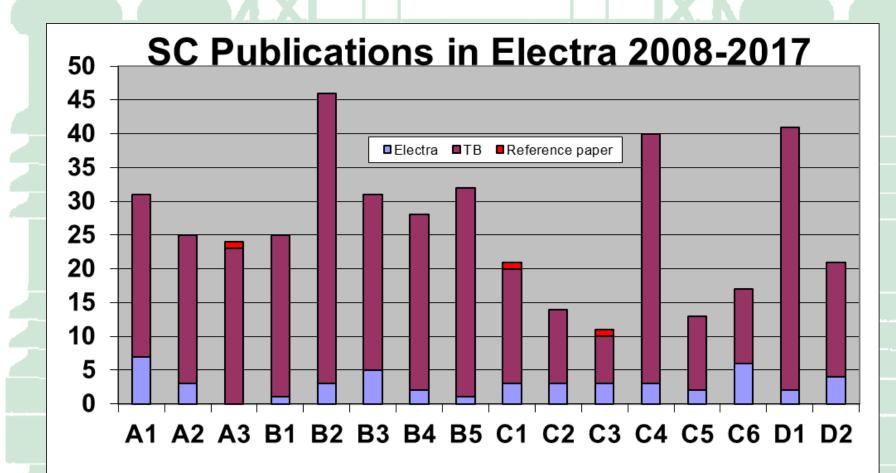
Reference Electra (669 up to TB 707)



Working Group publications

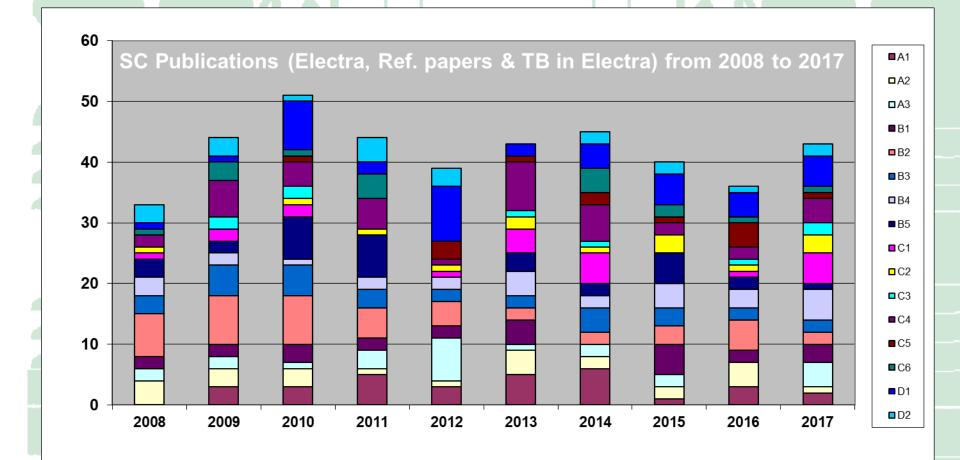
Igré

from 2008 (TB 339) to end of 2017 (up to TB 707)



Study Committee annual publications since 2006 (TB 339 to TB 707)

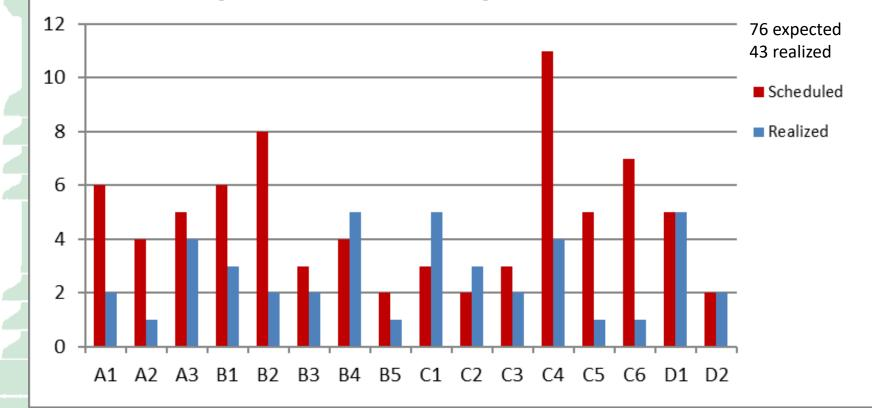
igré



Cigre Comparison expected vs. realized

76 vs. 43

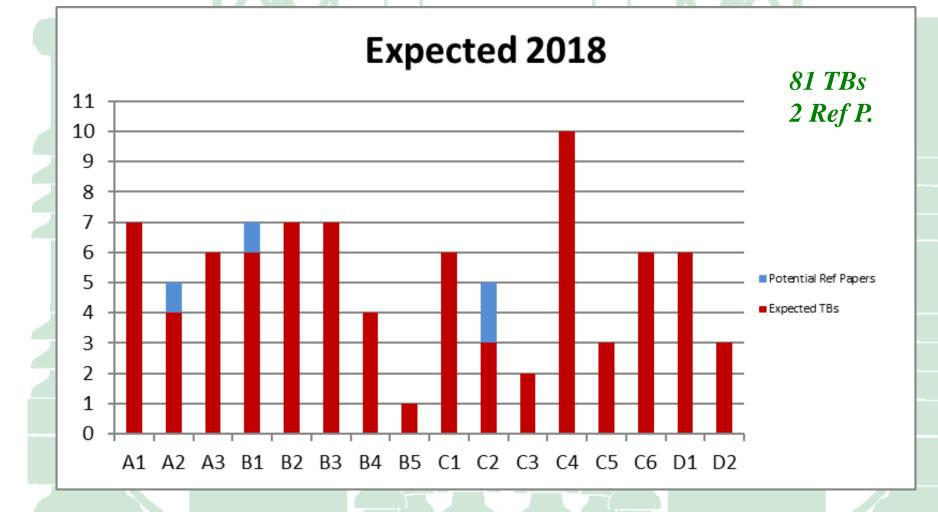
2017 publications - expected vs. realized



Better than last year 87 vs 37

Expected publications

gré



Cigré

Future Reference papers

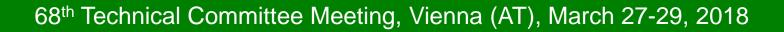
Potential reference papers:

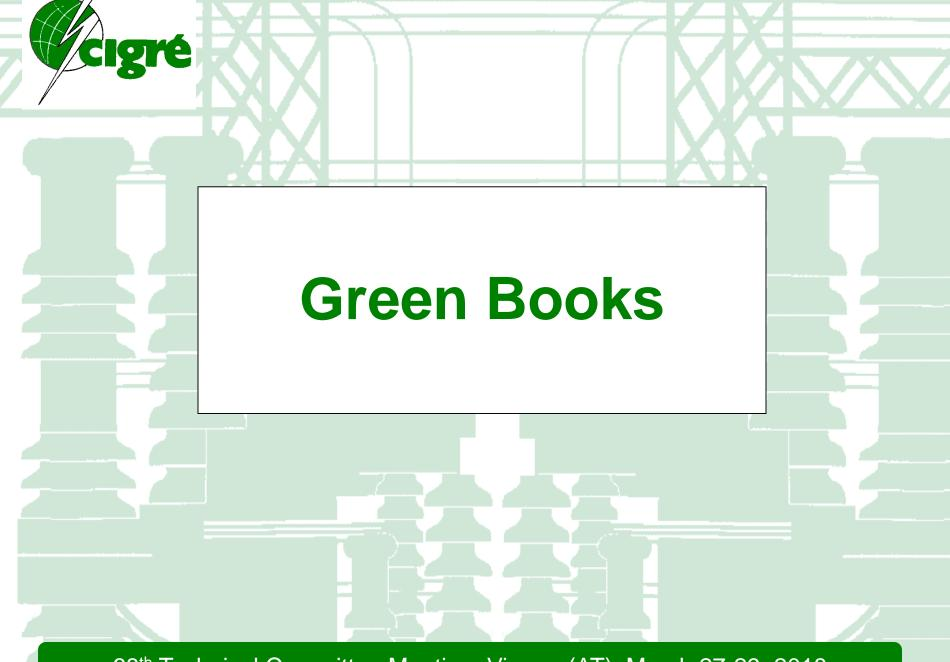
On SC A2 web site

Insulation ageing during transformer manufacturing

On CIGRE web site

- Underground cables, GIL and OHL B1 1st half 2018
- Network Restoration C2
- Effects of Increasing Power Electronics (PE) based Technology on Power System Stability Performance and System Operations – C2/C4





Cigré Green Books - Already published

- Already published :
 - 2014: B1 Accessories, B2-OHL
 - 2016: D2 Communication networks and Services
 - 2017: B3 Contribution on a Springer book Power Series Chapter on substations

gre Green Books – to be published

• To be published :

2018: B3 - Substations (MRW) B2 - Modelling of conductor vibrations (TB)
2019: A3 - Switching equipment (CS) may be 2018 B1 - Accessories for HV and EHV Extruded Cables (MRW) B2 - Innovative Solutions for Overhead Line Supports B3 - SF6 B4 - FACTS B5 - Title tbd C6 - ?
2020: C1 - Asset management

B1 - Cable design

Green Books - future

- Network of the future: All SCs. Publication date tbd
- Transformer procurement (A2)
- Plans, but not now (D2 on cybersecurity)
- No plans but contributions (C3)
- No plans (A1, C2, C4, D1)

gré



Thank you for your attention!

68th Technical Committee Meeting, Vienna (AT), March 27-29, 2018

Ú